

An Ed Tech Version of the popular Netflix series Where FALURE is always an option









Tana Ruder @TanaRaiyne



Dr. Adam Phyall @AskAdam3




Carl Hooker @mrhooker

























NETFLIX












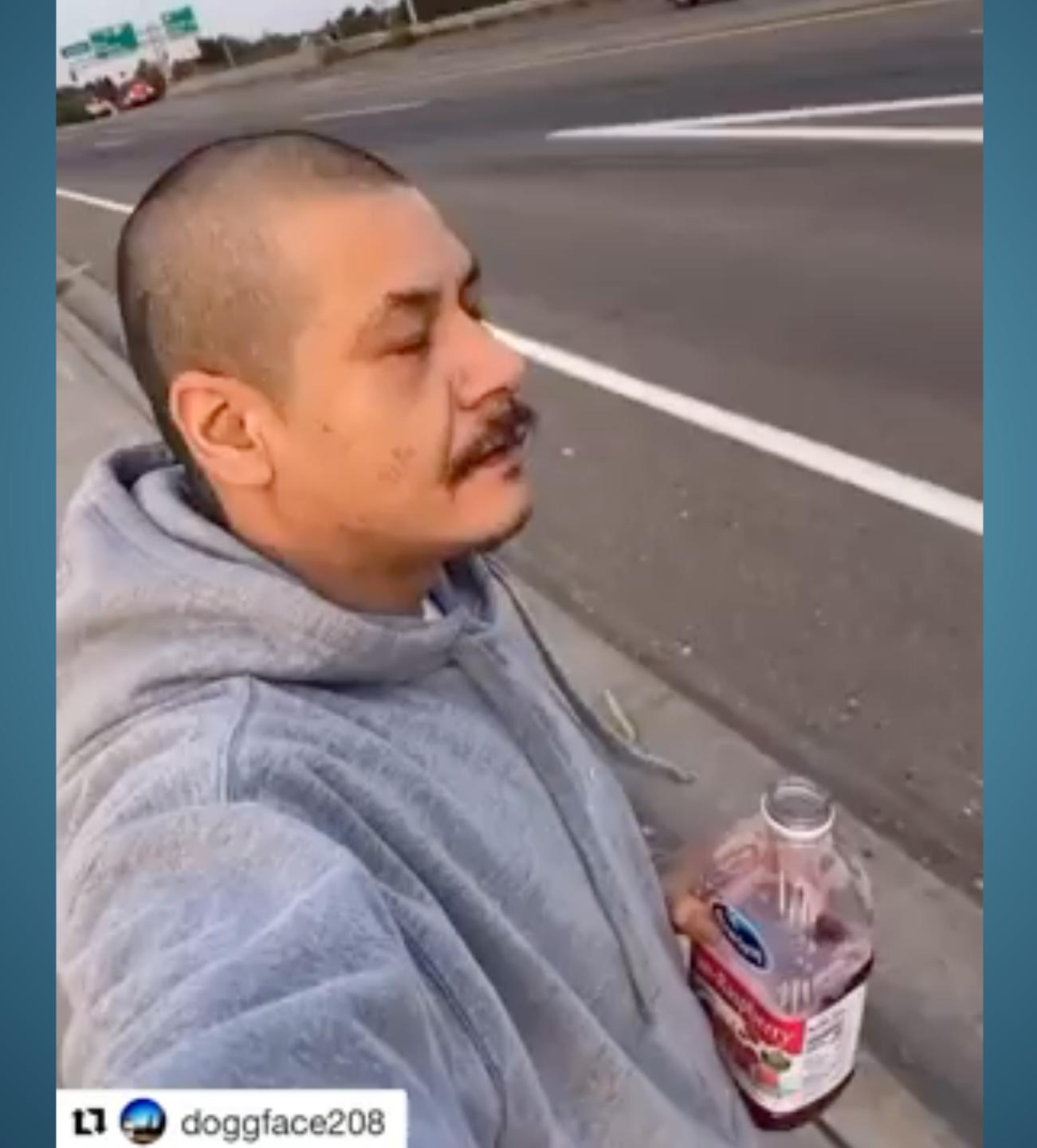
YOU NEVER HNOW WHEN MAGIC WILL HAPPEN









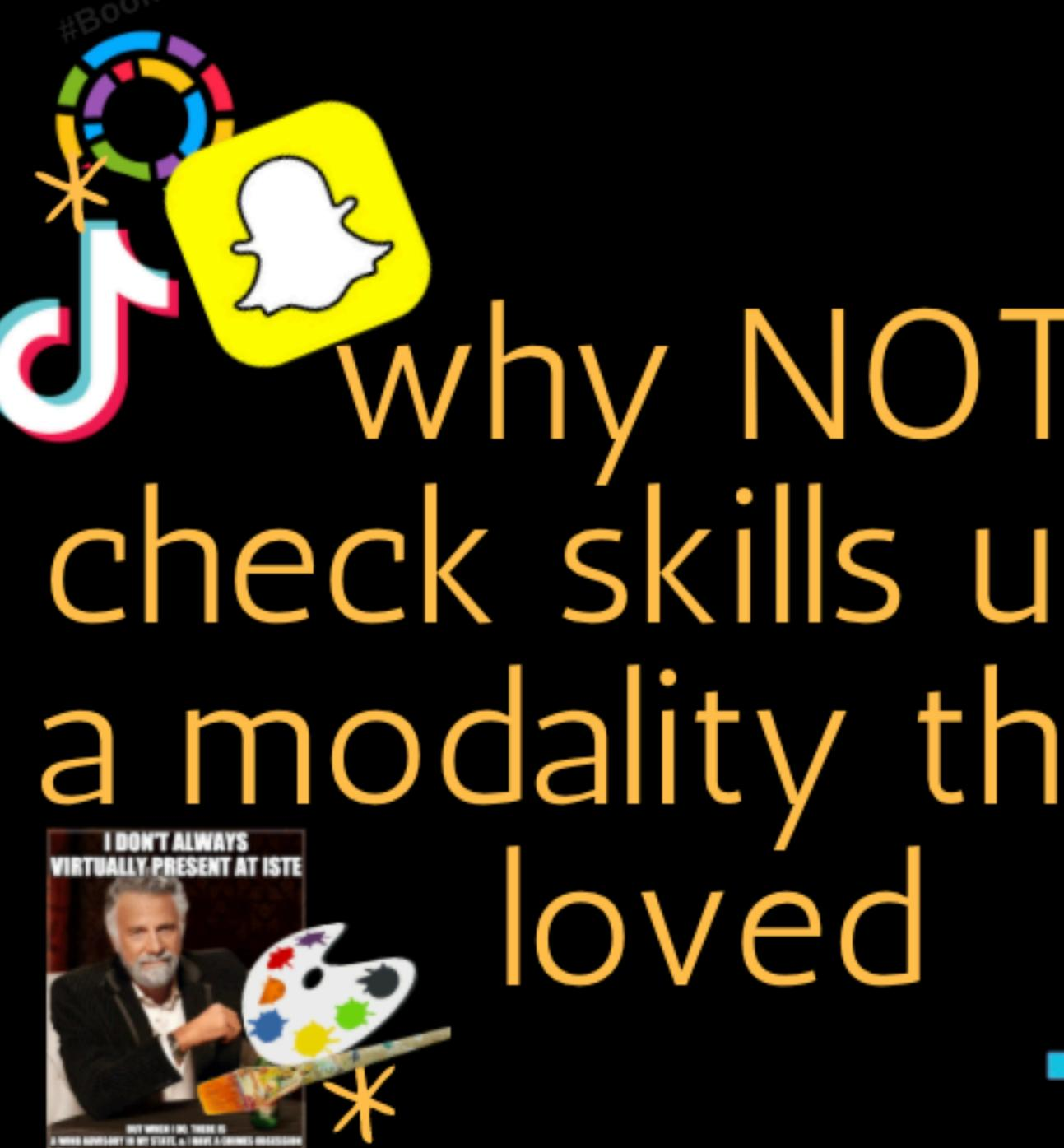




Don't be afraid to fail. Be afraid not to try.

Michael Jordan





check skills using a modality that is bvec






1. FAILLE builds character 2. FALLEE creates opportunity 3. FAILE is a great teacher 4. FALLEE instills courage 5. FALLE teaches perseverance 6. FAILEE spawns creativity 7. FALLO requires motivation 8. FAILE is acceptable

Nailed It! THEUGHTS EN FAILURE





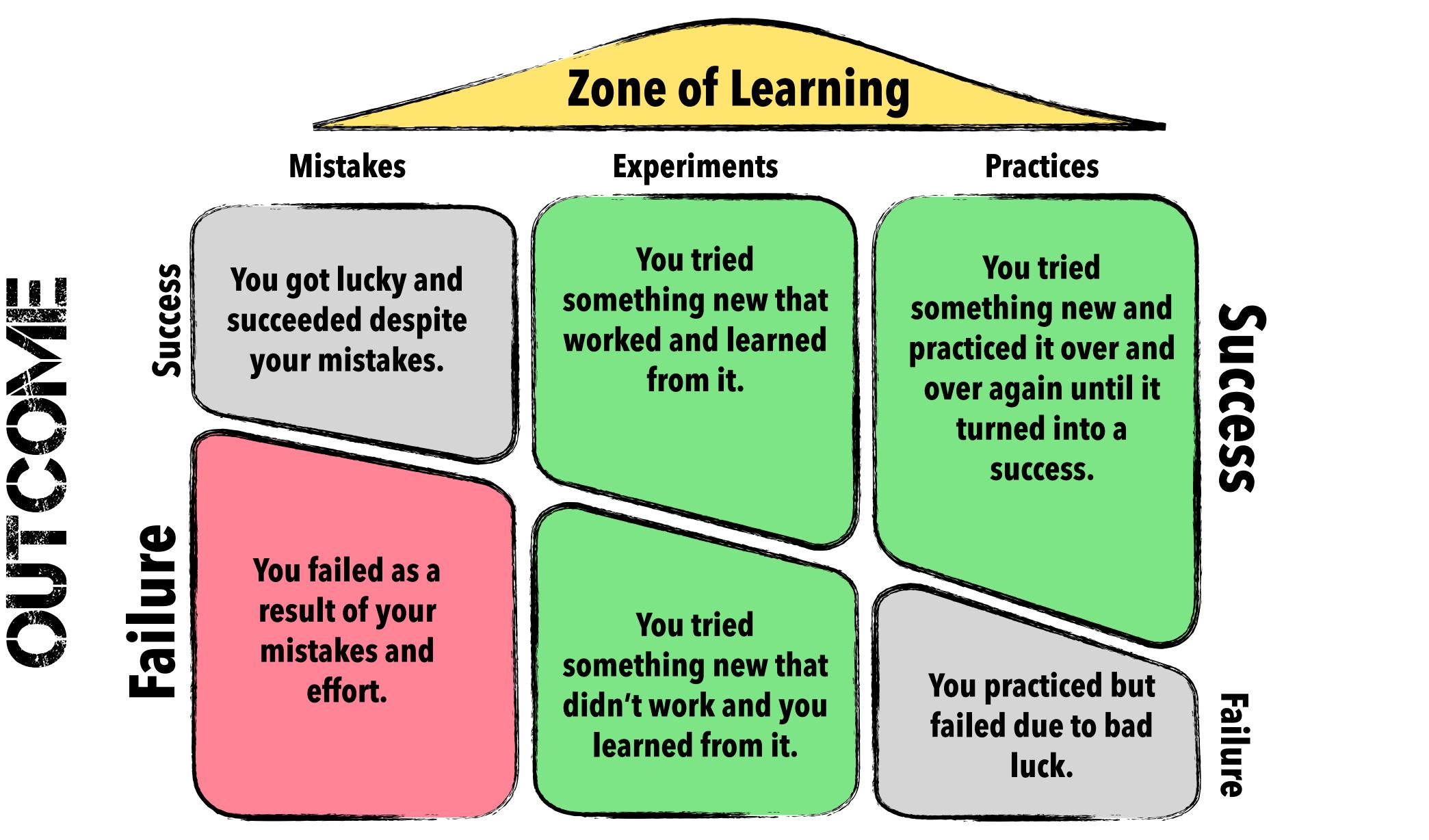








NET FALL MED FERMARD

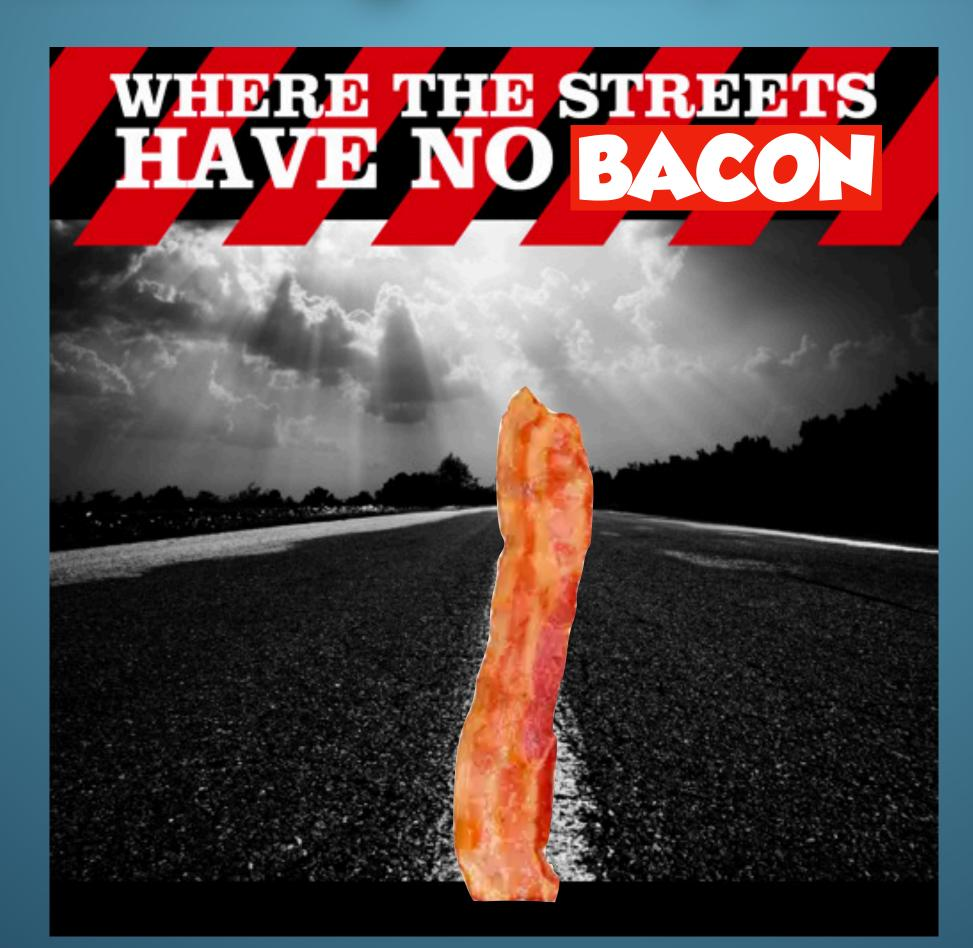








Alternate Song Titles (with vocab)









Let's have some fun with word play



minutes

Replace one word in a song title or lyric with "Bacon"

Post on this poll https://mrhook.it/poll









Classroom Ideas

1. Instead of using "bacon" try using your vocabulary.

2. Take titles and use it as your word wall.







Let's see who Nailed It!









Recreate "Me and My Parrot" by Frida Kahlo nearpod.com





STUDENTS

Join a Lesson









Let's see who Nailed It!







Classroom Ideas/benefits


1. Getting to know student interests 2. Choose objects centered around a theme 3. Collaboration with a partner 4. Visually represent parts of story







Recreate a movie title using emojis




















Where do I get emojis?

CHROMEBOOKS

| ۹ 🗙 | a | s c | | f | g I | n 🗌 | j I | • |
|-------|-----|-----|---|---|-----|-----|-----|-----|
| shift | z | × | c | v | b | n | m | < . |
| ctrl | alt | | X | | | | | alt |

Search + Shift + Space



control command space

EDITO

iOS



Settings > General > Keyboard > Add Keyboard





0







Recreate a movie title using only emojis

Post your image on Twitter





#LCPCon

@mrhooker







Classroom Ideas Bands, Song Titles, Phrases

- To Build Vocabulary
 SEL Check-In with common phrase.
- 3. Summarize a Story/Novel.
- 4. Retell steps in process
- 5. To Use as an Ice Breaker.
- 6. Six-word story emoji style.

mmon phrase. Novel.

ss aker. ji style





Let's see who Nailed It!







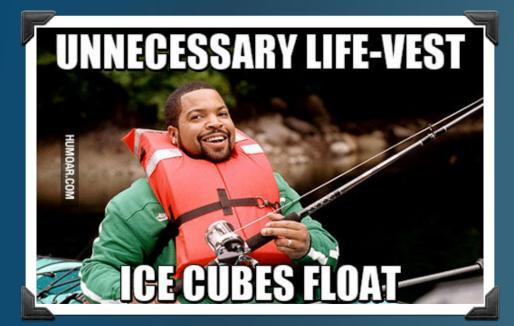
Creating a meme challenge



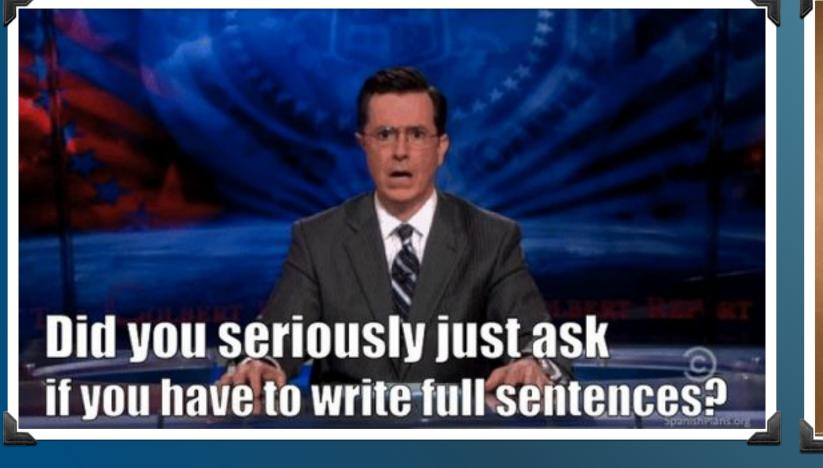
















THOSE BRUSHES BETTER BE CLEAN.



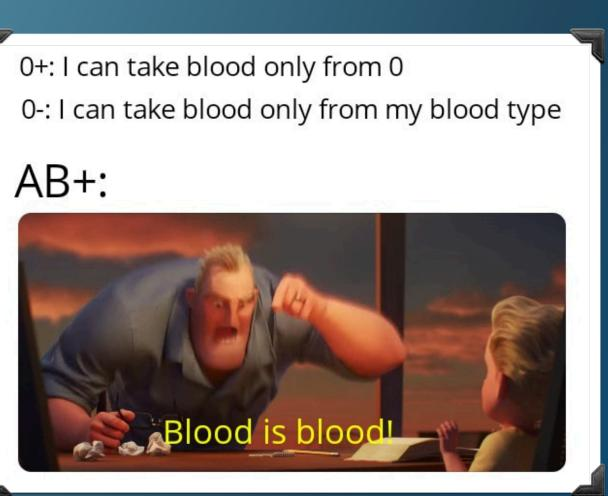
Barber: What do you want, fam? He : Let me get that "y=mx+b" Barber: Say no more





Nobody: Cells performing mitosis:









Memes in the Classroom

7 Creative and Smart Ways to Use Memes in the Classroom

Use the power of pop culture to promote learning in your classroom.



Elizabeth Mulvahill on December 20, 2019





Website

5 ways to use memes with students

Log in to post comments

By Sharon Serano February 20, 2018



I love memes and enjoy sharing them on Facebook, Twitter or even emailing them to friends and coworkers. But until recently, it never occurred to me to use a meme generator, a fun communication tool, in the classroom.

For those who aren't familiar with them, memes (pronounced *meemz*) are a cultural element or system of behavior that is passed from one individual to another. They are often represented by an image with a brief bold caption overlaid and shared on social media to capture attention or elicit a quick laugh.

One night while working hard on my lesson plans, my 14-year-old son decided to poke fun at me by sending me a text with the following meme that he created:

Meme 1

Website

I had to laugh because it was so true. And in that moment, I had an epiphany. What if I asked my students to create math-themed memes? The next day I set out the criteria

for The Math Meme Project:

- The memes had to be their own creations.
- They could be about any algebra topic or about my class in general
- Students could submit up to three.
- They could submit their creations to my school email.
- They had three weeks to turn them in.





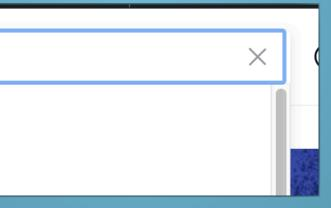


1. Go to https://www.canva.com/ 2. Sign in with Google or Create account (free for k-12)

Suggested **3. Search for Meme** Meme 4. Select a Template 5. Delete and Replace Image(s) and Text

6. Download the png (under Share)
7. Post on Jamboard - <u>https://mrhook.it/wall</u>





Q meme







Cassroom Ideas

1. Create memes to introduce new topics

2. Use memes to show similarities and differences.

3. Non-linguistic representation





Let's see who Nailed It!











Recreate an historical event using Auto-Draw













1. Go to autodraw.com 2. Create an historical event using shapes 3. Download as a PNG 4. Post on Padlet - mrhook.it/wall









Let's see who Nailed It!





Classroom Ideas

Recreate a scene from a novel or story
 Create a logo for your student-led company
 Design graphics for a presentation
 Make flash cards for world languages
 Visually represent math problems
 Tell a story in pictures





 Bad Lip Reading Create Song for Scenes (Musicals) Recreate history in Minecraft Templates for ÁmongUs
Bookflix or Historyflix Challenge ShapeGrams
Pictionary online PechaFlickr PPT Karaoke

Nailed It! ETHER Nailed it IDEAS







CarlHooker.com/lcpcon5



Carl Hooker @mrhooker